CANDLE POLE V2

Outdoor Type Decorative Lighting Poles


















The CANDLE's soft light creates strikingly beautiful light patterns and reveals stylistic finesse, which bewitches both owner and spectator. Thanks to CANDLE, areas can tell stories.

This almost magic effect is due to a very pragmatic approach, namely that extraordinary performance creates extraordinary effects. Its Contemporary design is perfect for enhancing residential and urban areas featuring a modern,

Contemporary design. It creates a direct light beam, thanks to its monodirectional optics, able to enhance a precise area or subject, without glare.

CANDLE have options with power LED and LED Bulbs. Opal and Opaque diffuser is giving elegant design options.

Characteristics

Marine Coating (Optional)

Aluminium Injection Body

Electrostatic Powder Paint

Optional RAL Colors

UV Resistant PMMA Diffuser

Aluminium PCB

LED with Life Span > 100.000 Hours

CCT tolerance within a 3 step MacAdams ellipse

Corrosion Protection

5 Years Warranty

Key Advantages

- · Modern decorative design
- Can be easily integrated to many designs
- · Economic and tneicfife
- · Easy installation
- · High performance LED
- High corrosion resistance
- · High lumen output
- ANTIGLARE LUMINAIRE

Applications









Exterior

Facade

Architectural Ar

Ancient

CANDLE POLE V2






Standard Product

Input	220-240V / AC 50-60Hz		
Control	On / Off		
Optic	120°		
Light Color	4000K		
Body Color	9016 White		
CRI	>82		
Protection	IP66		
Impact Resistance	IK09		
Protection class IEC	Class I		
Power factor (min.)	0,090		
Weight	1.20 kg		
Ambient Temperature	-30°C / +60°C		

Available Options

Input	24V / DC
Control	DALI, DIM, DMX
Light Color	2200K, 2700K, 3000K, 5000K, 6500K
Body Color	Optional RAL colors
CRI	>90
Protection	IP66 - IP67
Warranty	7-10 Years
Glass	Extra Clear
Diffuser	Transparent & Opal & Opac


Light Colors




Ordering Details

Product Code	Power	Light Color	Lenght
CANDLEPOLE.8.AC.N.4.1500.7016	W8	4000K	1500
CANDLEPOLE.10.AC.N.4.2000.7016	10W	4000K	2000
CANDLEPOLE.15.AC.N.4.2500.7016	15W	4000K	2500
CANDLEPOLE20.AC.N.4.3000.7016	20W	4000K	3000
CANDLEPOLE20.AC.N.4.4000.7016	20W	4000K	4000
CANDLEPOLE20.AC.N.4.5000.7016	20W	4000K	5000

Body Colors Options



Beam Angle Options



Product Coding

* For different options, please contact our team.

